

RTR HO SW1500 Switcher Locomotive

Announced 11.26.21 **Orders Due: 12.31.21**

ETA: January 2023

FIRST TIME AVAILABLE WITH FACTORY INSTALLED LEDS AND TSUNAMI2 SOUND!

Western Pacific*








without Sound with Sound ATH28653 ATH28753

ATH28654 ATH28754 ATH28655 ATH28755



- · Flexicoil Trucks
- · Sunshades
- · Full cab interior



- Fire cracker Antenna
- 1,100 gallon fuel tank

These were WP's last new switching locomotives. They spent most of their WP service years in the Bay Area. They worked primarily in downtown San Francisco and in Oakland while occasionally venturing out to other Central California locations.

Wisconsin Central





ATH28657 ATH28658 with Sound ATH28756 ATH28757 ATH28758

WISCONSIN



WC FEATURES:

- · Weed Cutter style plow
- Whip style antenna
- · Full Cab interior
- · 1,100 gallon fuel tank



- MU hoses
- Flexicoil Trucks
- All-weather cab window

In the late 1990's Wisconsin Central purchased 3 ex-SP SW1500's from the Indiana Harbor Belt Railway. These three units were refurbished and repainted in WC colors.



WC #1569

\$219.99 w/o SOUND I \$319.99 w/ Isunami 2 SOUND



Your Local Retailer **& CALL** 1.800.338.4639



RTR HO SW1500 Switcher Locomotive

Announced 11.26.21

Orders Due: 12.31.21

ETA: January 2023

Cotton Belt*







Era: 1970s+

SSW	#2481
SSW	#2485
SSW	#2487

without Soundwith SoundATH28659ATH28759ATH28660ATH28760ATH28661ATH28761

SSW FEATURES:

- · SP-style lighting package with 'head knocker" style Gyralight fixtures
- P-3 horn
- · Flexicoil trucks
- As-delivered configuration with footboard pilots, pilot face grab irons, early cut levers and corner frame gussets
- 1,100 gallon fuel tank
- Full cab interior

In the first half of 1968 the Cotton Belt received their first SW1500's and they came with all the features of their SP counterparts of that era.

Conrail







Era: 1970's & 80's

	without Sound	with Sound
CR #9614	ATH28662	ATH28762
CR #9617	ATH28663	ATH28763
CR #9619	ATH28664	ATH28764

These 3 former Reading SW1500's joined the Conrail roster in April 1976.

CR FEATURES:

- · Sinclair style antenna
- Flexicoil trucks
- Sunshades
- 1,100 gallon fuel tank
- Full cab interior



\$219.99 w/o SOUND I \$319.99 w/ \(\text{Isunami} \) SOUND



VISIT Your Local Retailer

CLICK Athearn.com
CALL 1.800.338.4639

* Union Pacific Licensed Product



RTR HO SW1500 Switcher Locomotive

Announced 11.26.21 Orders Due: 12.31.21

ETA: January 2023

Burlington Northern



BN #310

BN #317

BN #322



with Sound

without Sound ATH28665

ATH28666

ATH28667

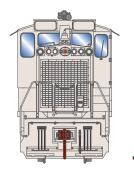
ATH28765 ATH28766 ATH28767

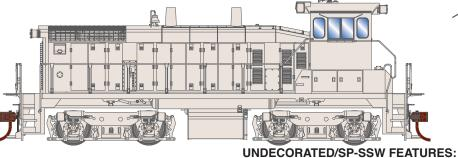


- · Operating Western-Cullen Beacon.
- 1,100 gallon fuel tank.
- · Fire cracker antenna.
- · Operating ground lights.
- · Full cab interior

BN only received one new order of SW1500's, #'310-324 in early 1973. The rest came from Great Northern and Frisco. These three models represent the 1973 group.

Undecorated - SP/SSW







UNDEC #1

without Sound ATH28668

with Sound ATH28768

- · SP as-delivered style lighting package on front and rear
- · SP style P-3 horn
- · As-delivered configuration with foot board pilots, early style cut levers and pilot face grab irons.
- · Full cab interior



HORIZON

\$219.99 w/o SOUND I \$319.99 w/ Isunami 2 SOUND







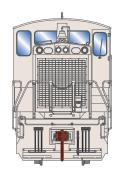
RTR HO SW1500 Switcher Locomotive

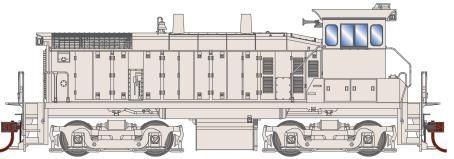
Announced 11.26.21

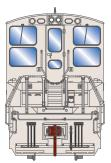
Orders Due: 12.31.21

ETA: January 2023

Undecorated - Standard







UNDEC #2

without Sound ATH28669 with Sound ATH28769

UNDECORATED/STANDARD FEATURES:

- Single chime horn
- AAR trucks with roller bearings
- 1,100 gallon fuel tank
- Footboards
- · Hood-mounted handrails
- · Sinclair antenna

SW1500 LOCOMOTIVE FEATURES:

- · Detailed cab interior
- · Front and rear trainline hoses with silver glad hands
- · MU stands
- · See through radiator intake grille and cab windows
- · Low or high mounted windshield wipers per prototype
- Separately applied Air tank
- · Fine scale handrails
- · All-wheel drive with precision gears for smooth & quiet operation
- DCC-ready features Quick Plug[™] plug-and-play technology drivetrain for with 21-pin NEM connector
- Wheels with RP25 contours operate on all popular brands of track
- · Highly-detailed, injection molded body
- · Fully assembled and ready-to-run
- Minimum radius: 18"

- · Signal hoses with silver glad hands unless noted
- · Drop steps unless noted
- · Separately applied wire grab irons
- Exhaust stacks
- · Rectangular or oval builder's plate where appropriate
- Printed numberboards
- McHenry® scale knuckle couplers Kadee® compatible
- · All-wheel electrical pickup provides reliable current flow
- Improved 5-pole skew wound can motor with flywheels and multi-link trouble-free operation
- Window packaging for easy viewing
- Painted and printed for realistic decoration
- · Interior plastic blister safely holds the model for convenient storage

NEW FEATURES:

- · Operating ground lights
- · Newly designed can motor is more powerful and quieter than before
- DCC-ready models feature 21-pin plug
- DCC & sound models feature Tsunami2 sound with dual cube speakers
- · LED lighting for long life and reliable operation



SOUND-EQUIPPED MODELS ALSO FEATURE

- · Onboard Tsunami2 DCC/Sound decoder
- Sound units operate in both DC and DCC
- Some functions are limited in DC
- · Operating lighting functions with F5 and/or F6 (Flashing ditch lights, beacon, etc)
- · Program a multiple unit (MU) lashup with lead unit only horn, bell, and lights
- CV chart included in the box

- · Dual cube speakers for optimal sound quality
- · Engine, horn, and bell sounds work in DC
- · All functions NMRA compatible in DCC mode
- · Excellent low-speed operation
- Many functions can be altered via Configuration Value (CV) changes



\$219.99 w/o SOUND I \$319.99 w/ Isunami 2 SOUND



VISIT Your Local Retailer
CLICK Athearn.com
CALL 1.800.338.4639

