


CSX



ATH25462 ATH25463 CSX #142604 CSX #142652

Era: 2006+

Railbox



ATH25466 ATH25467 ATH25468 RBOX #1010 RBOX #1046

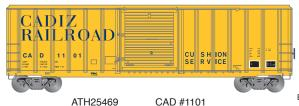
RBOX #1005/1034/1048

Maine Central



ATH25464 ATH25465 MEC #31419 MEC #31428 Era: 1976+


Cadiz Railroad



ATH25470


CAD #1101 CAD #1126 Era: 1979+

Green Mountain Railroad



ATH25471 ATH25472 GMRC #701 GMRC #722 Fra: 1978+

Central Vermont



ATH25473 ATH25474

CV #600138 CV #600157

Era: 1979+

Pam Am Railways



ATH25476

MEC #31414 MEC #31578 Fra: 2006+

MODEL FEATURES:

- · Scale profile brake wheel
- · Roller bearing trucks
- · Machined metal wheels
- · Screw-mounted trucks
- · McHenry® knuckle couplers
- · Weighted for optimum performance
- · Operates on Code 55 and 80 rail
- Minimum radius: 9 ¾"

PROTOTYPE AND BACKGROUND INFO:

It was the mid 1970's, and the incentive per diem box car boom was just beginning. New, brightly painted box cars seemed to appear overnight. Many were lettered for various short lines. FMC (Food Machinery Corporation) was a significant builder of many of these cars. The 50' outside post, non-terminating end box car, became the foundation for new per diem cars built in the 1970's. The 50' FMC cars also varied in door configuration and style to better suit each customer. These models can still be seen today in the modern railroading scene.

\$29.99 INDIVIDUAL I \$84.99 3-PACK





Orders Due: 02.24.23 ETA: MARCH 2024