WALTHERS PROTO

Scale Test Car \$49.98 Each

- Prototypes used for decades to calibrate track scales at industries, railroad shops, yards and other facitilites
- Use with the re-release of the Cornerstone® Track Scale Kit (#933-3199, sold separately) to enhance your operating sessions
- · Use as a flatcar load between industries
- Makes an eye-catching addition to the rear of a short-haul freight
- Perfect for displaying on sidings and spurs at industries
- · Diecast body for maximum weight
- Two different hand brakes
- · Three different side access doors
- Two different top access doors
- · Factory installed wire grab irons
- Multiple photo-etched brass placards
- Roadname-specific reporting marks, stencils and other printing
- 33" metal wheels
- Proto MAX™ metal knuckle couplers

SCALE ANNOUNCED EXPECTED DELIVERY HO February 2025 Fall 2025


ONE TIME RUN OF THESE ROADNUMBERS
ORDER NOW







Products Available



Archer Daniels Midland

- Power hand brake
- · Exposed wheel bearings
- Replacement top cover
- · Round side doors with release wheel

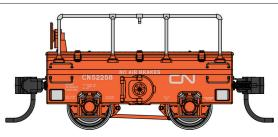
920-105300 ADM #1000



Burlington Northern

- · Power hand brake
- Exposed wheel bearings
- Replacement top cover
- · Round side doors with release latch bar

920-105301 BN #979004



Canadian National

- Power hand brake
- Covered wheel bearings
- · Replacement top cover
- · Round side doors with release wheel

920-105302 CN #52258



Chesapeake and Ohio

- Staff hand brake
- Covered wheel bearings
- As-built top cover
- Round side doors with release latch bar

920-105303 C&0 ST1

These items are subject to Walthers MAP policy.

WALTHERSPROTO

SCALE ANNOUNCED EXPECTED DELIVERY

HO February 2025 Fall 2025

ONE TIME RUN OF THESE ROADNUMBERS
ORDER NOW

Products Available



Conrail

- · Staff hand brake
- Covered wheel bearings
- As-built top cover


920-105304 CR #80017



Rock Island**

- · Staff hand brake
- Covered wheel bearings
- · Round side doors with release latch bar

920-105305 RI #95384



Union Pacific[†]

- Power hand brake
- Exposed wheel bearings
- Replacement top cover

920-105306 UP #903148



Gray-Data Only

- Staff hand brake
- Covered wheel bearings
- · As-built top cover
- · Round side doors with release latch bar

920-105307

[†]Union Pacific licensed product. ^{††}Officially licensed by Rock Island Rail.

These items are subject to Walthers MAP policy.

WALTHERSPROTO

SCALE ANNOUNCED EXPECTED DELIVERY

February 2025 Fall 2025

ONE TIME RUN OF THESE ROADNUMBERS
ORDER NOW

85' Viewliner I Sleeper

Lighted \$124.98 Each Unlighted \$109.98 Each

- Prototype Viewliners designed in the late 80s to replace aging heritage equipment
- Designed as a single level car primarily for eastern routes due to tunnel clearance issues
- Production units were built by Amerail/Morrison-Knudsen and entered service in 1995, with many still serving today
- Cars featured roomettes, bedrooms and an accessible bedroom with space for a wheelchair or mobility device
- Easily spotted by the double row of windows
- Models feature improved tooling and details
 - Now with full interiors
 - Improved diaphragms
 - GSI metal truck for electrical pickup
 - Factory installed wire grab irons
 - Detailed underbody
 - Accurate Amtrak paint schemes and graphics
 - Realistic plated finish on car body
 - Available with factory-installed LED interior lighting
 - Correct 36" metal wheels
 - Proto MAX™ metal knuckle couplers



HO



Products Available



Amtrak® Phase IV

Lighted

920-12300 Decal 920-12301 #62015 920-12302 #62033

Unlighted

920-11300 Decal 920-11301 #62006 920-11302 #62029



Amtrak Phase VI

Lighted

920-12303 Decal 920-12304 #62019 920-12305 #62042

Unlighted

920-11303 Decal 920-11304 #62007 920-11305 #62030



Amtrak Phase VI (early)

Lighted

920-12306 Decal 920-12307 #62028 920-12308 #62047

Unlighted

920-11306 Decal 920-11307 #62011 920-11308 #62034



Amtrak Phase VII

Lighted

920-12309 #62032 Iroquois River 920-12310 #62037 Kissimmee River

920-12311 #62041 Middle River



Amtrak and the Amtrak logos are registered trademarks of the National Railroad Passenger Corporation.

These items are subject to Walthers MAP policy.

02/



WALTHERSMAINLINE

SCALE ANNOUNCED EXPECTED DELIVERY HO February 2025 Winter 2026

LIMITED QUANTITY



Plymouth ML-8 Switcher DCC, No Sound \$169.98 Each Standard DC \$109.98 Each

- Perfect for railroad shops, short lines and industries
- Prototypes in service 1920s to present with several now in museums
- 3-point suspension for positive track contact
- DCC versions include ESU LokPilot non-sound decoder with built in capacitor to maintain performance during brief power interruptions
- Highly detailed, heavy die-cast metal underframe & hood
- Etched metal, see-through radiator guard
- Separate metal handrails
- · Painted, unlettered locos include decals with Cornerstone® industry logos, numbers and more
- Fully assembled, ready to enjoy, perfect loco for small layouts
- 5-pole skew-wound motor
- · Prototypical low speed gearing
- · Helical-cut gears for quiet operation
- All-wheel drive and electrical pickup
- Machined brass flywheel
- · Constant and directional LED lights
- RP-25 metal wheels
- Proto MAX™ metal knuckle couplers



Preproduction model shown.



Products Available



910-10014 Standard DC

910-20014 DCC, No Sound



910-10016 Standard DC

910-20016 DCC, No Sound



910-10015 Standard DC 910-20015 DCC, No Sound


WALTHERSMAINLINE

SCALE ANNOUNCED EXPECTED DELIVERY

HO February 2025 Winter 2026

ONE TIME RUN OF THESE ROADNUMBERS
ORDER NOW

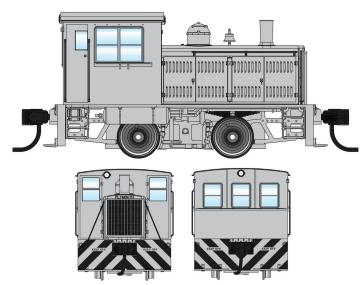
Products Available



Red with Pilot Stripes

910-10017 Standard DC


910-20017 DCC, No Sound



Silver with Black Stripes

910-10018 Standard DC


910-20018 DCC, No Sound



Black with Yellow Stripes

910-10019 Standard DC

910-20019 DCC, No Sound



White with Red Stripes

910-10020 Standard DC

910-20020 DCC, No Sound

WALTHERSMAINLINE.

40' Double Sheathed Wood Boxcar

\$34.98 Each

- Based on later rebuilds and upgrades of older, wood boxcars
- Originally built during WWI, some rebuilds remained in service into the 1960s
- Some saw work train service into the 1980s
- Correct lower height brings realistic variety to steam- and diesel-era freight trains
- Highly detailed one-piece body simulates double-sheathed construction
- 5-5-5 Murphy steel ends
- · Flat steel roof

- · Wood running board
- Fishbelly underframe
- · Vertical handbrake staff
- Andrews trucks
- · Finely detailed AB brake gear
- Correct 33" turned-metal wheelsets
- Proto MAX™ metal knuckle couplers

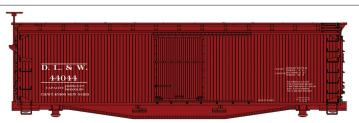
SCALE ANNOUNCED EXPECTED DELIVERY HO February 2025 Summer 2025

LIMITED QUANTITY

ONE TIME RUN OF THESE ROADNUMBERS **ORDER NOW**



Products Available



Delaware, Lackawanna and Western

910-40175 #44044

910-40176 #44063

910-40177 #44072

910-40178 #44088



Florida East Coast

910-40179 #20611

910-40180 #20620

910-40181 #20636

910-40182 #20644



Northern Pacific

910-40183 #11257

910-40184 #11260

910-40185 #11266

910-40186 #11273



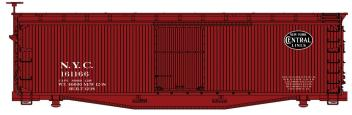
Northwestern Pacific

910-40187 #1947

910-40188 #1950

910-40189 #1964

910-40190 #1989



New York Central

910-40191 #161166

910-40192 #161170

910-40193 #161189 910-40194 #161192



Rock Island^{††}

910-40195 #155002

910-40196 #155026

910-40197 #155037

910-40198 #155045



St. Louis-San Francisco (Frisco)

910-40199 #128522

910-40200 #128525

910-40201 #128530

910-40202 #128535



St. Louis Southwestern† (Cotton Belt)

910-40203 #31009

910-40204 #32029

910-40205 #32499

910-40206 #33327

[†]Union Pacific licensed product. "Officially licensed by Rock Island Rail

These items are subject to Walthers MAP policy.